

# Global X S&P 500 Index Covered Call ETF

## **REASONS TO CONSIDER**

#### **Growth Potential**

Direct exposure to the performance of some of the largest and most liquid large-cap companies listed in the U.S.

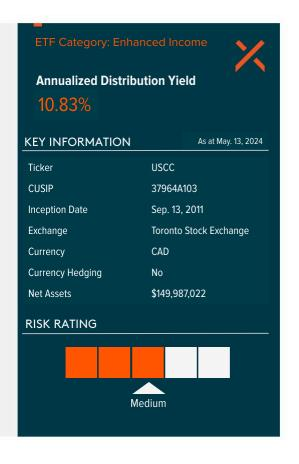
#### **High-Income Potential**

Looks to generate income through covered call writing, which historically produces higher yields in periods of volatility.<sup>1</sup>

<sup>1</sup>Covered call writing can limit the upside potential of the underlying security.

## **Monthly Distributions**

Designed to provide a consistent monthly income with an opportunity for growth.



## **INVESTMENT OBJECTIVE**

USCC seeks to provide: (a) exposure to the performance of the large-cap market segment of the U.S. equity market and (b) monthly U.S. dollar distributions of dividend and call option income. To mitigate downside risk and generate income, USCC.U will employ a dynamic covered call option writing program. USCC will not seek to hedge its exposure to the U.S. dollar back to the Canadian dollar.

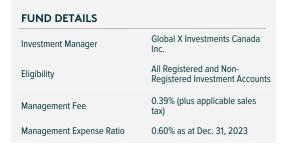
TOP HOLDINGS	(%)	As at Apr. 30, 2024
--------------	-----	---------------------

Horizons US Large Cap Index ETF (HULC)	99.84%		
CASH	0.91%		
CANADIAN DOLLAR	0.01%		
Market value of options	-0.76%		

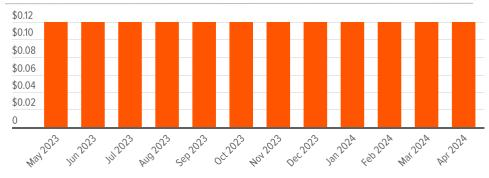
Holdings are subject to change.

## PORTFOLIO INVESTMENT METRICS (%)

Percent Written by Month End	48.37%
Average OTM % When Written	0.35%
Standard Deviation	8.06%



# PREVIOUS 12-MONTH DISTRIBUTIONS



## DISTRIBUTION DETAILS

Most Recent Distributions Per Unit	\$0.12000
12-Month Trailing Yield	10.88%
Distribution Frequency	Monthly
Record Date	Apr. 30, 2024



#### **ANNUALIZED PERFORMANCE (%)**

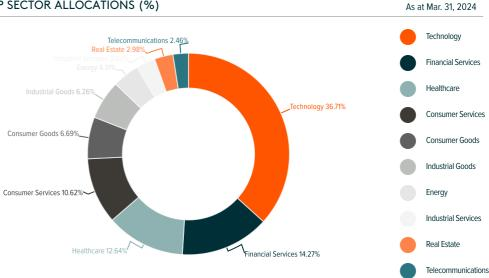
#### **CALENDAR YEAR PERFORMANCE (%)**

	1M	3M	6M	YTD	1Y	3Y	5Y	10Y	Since Inception*		2016	2017	2018	2019	2020	2021	2022	2023
Fund	-1.33	5.54	14.55	9.12	17.95	9.01	10.54	11.16	11.01	Fund	7.02	9.00	2.25	15.86	11.40	23.83	-9.48	16.99

Global X S&P 500 Index Covered Call ETF

The indicated rates of return are the historical annual compounded total returns, including changes in unit/share value and reinvestment of all distributions, and do not take into account sales, redemption, distribution or optional charges, or income taxes payable by any securityholder that would have reduced returns. Additionally, index returns do not take into account management, operating, or trading expenses. The rates of return above are not indicative of future returns. Investment funds are not guaranteed, their values change frequently, and past performance may not be repeated. The indices are not directly investible. Only the returns for periods of one year or greater are annualized returns.

## TOP SECTOR ALLOCATIONS (%)



Allocations are subject to change.

## **DEFINITIONS**

Annualized Distribution Yield: The most recent regular distribution (excluding additional year end distributions) annualized for frequency, divided by current NAV.

Management Expense Ratio: Management expense ratio ("MER") is based on total expenses, including sales tax, (excluding commissions and other portfolio transaction costs) for the stated period for each ETF and is expressed as an annualized percentage of each ETF's daily average net asset value during the period. Out of its management fees, the Manager pays for such services to the ETF as investment manager compensation, service fees and marketing.

Net Assets: The value of all assets, less the value of all liabilities, at a particular point in time. (Includes all classes of this ETF.)

Risk Rating: Risk Rating is based on how much the ETF's returns have changed from year to year. It doesn't tell you how volatile the ETF will be in the future. The rating can change overtime. An ETF with a low risk rating can still lose money.

12-Month Trailing Yield: The yield an investor would have received if they had held the ETF over the last twelve months stated as a percentage of the net asset value per unit on the last business day of the most recent month-end.

For more information, please refer to the Fund's Annual or Interim Management Reports of Fund Performance and visit its web page.

Commissions, management fees, and expenses all may be associated with an investment in products (the "Global X Funds") managed by Global X Investments Canada Inc. The Global X Funds are not guaranteed, their values change frequently and past performance may not be repeated. Certain Global X Funds may have exposure to leveraged investment techniques that magnify gains and losses which may result in greater volatility in value and could be subject to aggressive investment risk and price volatility risk. Such risks are described in the prospectus. The Global X Money Market Funds are not covered by the Canada Deposit Insurance Corporation, the Federal Deposit Insurance Corporation, or any other government deposit insurer. There can be no assurances that the money market fund will be able to maintain its net asset value per security at a constant amount or that the full amount of your investment in the Funds will be returned to you. Past performance may not be repeated. The prospectus contains important detailed information about the Global X Funds. Please read the relevant prospectus before investing.

This communication is intended for informational purposes only and does not constitute an offer to sell or the solicitation of an offer to purchase investment products (the "Global X Funds") managed by Global X Investments Canada Inc. and is not, and should not be construed as, investment, tax, legal or accounting advice, and should not be relied upon in that regard. Individuals should seek the advice of professionals, as appropriate, regarding any particular investment. Investors should consult their professional advisors prior to implementing any changes to their investment strategies. These investments may not be suitable to the circumstances of an investor.

Global X Investments Canada Inc. ("Global X") is a wholly owned subsidiary of Mirae Asset Global Investments Co., Ltd. ("Mirae Asset"), the Korea-based asset management entity of Mirae Asset Financial Group. Global X is a corporation existing under the laws of Canada and is the manager, investment manager and trustee of the Global X Funds.



<sup>\*</sup>Fund performance since inception, as at Apr. 30, 2024